POLICY PROPOSAL 2017-09 | OCTOBER 2017



Making Work Pay Better Through an Expanded Earned Income Tax Credit

Hilary Hoynes, Jesse Rothstein, and Krista Ruffini



MISSION STATEMENT

The Hamilton Project seeks to advance America's promise of opportunity, prosperity, and growth.

We believe that today's increasingly competitive global economy demands public policy ideas commensurate with the challenges of the 21st Century. The Project's economic strategy reflects a judgment that long-term prosperity is best achieved by fostering economic growth and broad participation in that growth, by enhancing individual economic security, and by embracing a role for effective government in making needed public investments.

Our strategy calls for combining public investment, a secure social safety net, and fiscal discipline. In that framework, the Project puts forward innovative proposals from leading economic thinkers — based on credible evidence and experience, not ideology or doctrine — to introduce new and effective policy options into the national debate.

The Project is named after Alexander Hamilton, the nation's first Treasury Secretary, who laid the foundation for the modern American economy. Hamilton stood for sound fiscal policy, believed that broad-based opportunity for advancement would drive American economic growth, and recognized that "prudent aids and encouragements on the part of government" are necessary to enhance and guide market forces. The guiding principles of the Project remain consistent with these views.

NOTE

This policy proposal is a proposal from the authors. As emphasized in The Hamilton Project's original strategy paper, the Project was designed in part to provide a forum for leading thinkers across the nation to put forward innovative and potentially important economic policy ideas that share the Project's broad goals of promoting economic growth, broad-based participation in growth, and economic security. The author(s) are invited to express their own ideas in policy papers, whether or not the Project's staff or advisory council agrees with the specific proposals. This policy paper is offered in that spirit.





Making Work Pay Better Through an Expanded Earned Income Tax Credit

Hilary Hoynes University of California at Berkeley

Jesse Rothstein University of California at Berkeley

Krista Ruffini University of California at Berkeley

OCTOBER 2017

A CHAPTER IN THE RECENTLY RELEASED HAMILTON PROJECT BOOK



The 51%: Driving Growth through Women's Economic Participation

The U.S. economy will not operate at its full potential unless government and employers remove impediments to full participation by women in the labor market. The failure to address structural problems in labor markets—including tax and employment policy—does more than hold back women's careers and aspirations for a better life. In fact, barriers to participation by women also act as brakes on the national economy, stifling the economy's ability to fully apply the talents of 51 percent of the population. By acting to remove barriers to women's participation, we can realize stronger economic growth that will be more broadly shared by the American people.

Abstract

The Earned Income Tax Credit (EITC) is a refundable tax credit that promotes work. Research has shown that it also reduces poverty and improves health and education outcomes. The maximum credit for families with two or fewer children has remained flat in inflation-adjusted terms since 1996. Over the same period, earnings prospects have stagnated or diminished for many Americans, and prime-age employment rates have fallen. This paper proposes to build on the successes of the EITC with a ten percent across-the-board increase in the federal credit. This expansion would provide a meaningful offset to stagnating real wages, encourage more people to enter employment, lift approximately 600,000 individuals out of poverty, and improve health and education outcomes for millions of children.

Table of Contents

ABSTRACT	iv
INTRODUCTION	2
THE CHALLENGE	3
BACKGROUND	4
BUILDING ON WHAT WORKS	8
QUESTIONS AND CONCERNS	11
CONCLUSION	12
AUTHORS	13
ENDNOTES	15
REFERENCES	16

Introduction

The Earned Income Tax Credit (EITC), a refundable tax credit available to low- and moderate-income households, is an antipoverty program that works. A large and growing body of evidence shows that this credit increases employment, reduces poverty and near-poverty, and improves health and education outcomes. This impressive record has supported repeated bipartisan expansions of the EITC under every presidential administration since its creation in 1975.

Over the past several decades, earnings prospects have stagnated or diminished for lower-skilled workers, and prime-age employment rates have fallen. As a result, an EITC program that was designed to, in President Bill Clinton's words, "make work pay," must carry a larger burden (Clinton 1996). But despite the strong evidence for the effectiveness of the EITC and recent bipartisan expansions, the maximum EITC has been frozen in inflation-adjusted terms for most families since 1996, so the 25 million EITC families with fewer than three children haven't seen a real increase in more than 20 years. Ending this freeze and expanding the credit would help families and children whose living standards have stagnated in recent decades.

An EITC expansion would have broad reach, increasing aftertax income for many low- and moderate-income families, particularly single parents and their children. Importantly, there is no reason to suspect the positive effects of the EITC are exhausted at the program's current size. Based on the experience of previous expansions, an increased credit would increase earnings and after-tax income, reduce poverty and near-poverty, and encourage work, all of which are goals shared across the political spectrum.¹ In addition, an expanded credit could yield additional long-run benefits through improved health, education, and economic circumstances for low- and moderate-income families.

We propose to expand the credit by 10 percent. An expansion of this magnitude is comparable to the EITC add-ons already implemented in many states. It would meaningfully supplement stagnating wages faced by lower-income workers: for a worker with two children, the expansion would offset 86 percent of the decrease in real earnings for full-time, yearround minimum-wage workers since 2000. Our proposal directs resources to low- and moderate-income households by maintaining the credit's current structure. Essentially all of the additional benefits would go to families below 300 percent of poverty, and more than 600,000 individuals would be lifted out of poverty. Of course, the proposal could be scaled to be even larger.² Importantly, our proposed reform can be a standalone change, and does not require a larger tax overhaul. Given bipartisan support for the credit and the relatively modest size of the increase, this proposal might be easier to accomplish than a modification of the program's structure.

The Challenge

ver the past several decades, employment prospects have deteriorated for many Americans, but especially for low-skilled workers. Between 2000 and 2016, the fraction of individuals ages 25 to 54 working or looking for work has fallen more than 3.0 percentage points for men and 2.4 percentage points for women (Bureau of Labor Statistics [BLS] 2001–16).While this decline represents a continuation of trends in male labor force participation since the 1960s, it stands in stark contrast to the increases in female participation, including among single mothers, observed in the second half of the 20th century.

Perhaps contributing to the decline in participation rates, the earnings prospects of lower- and middle-income workers have stagnated in the past several decades. For the population as a whole, real median income increased only 2 percent between 2000 and 2015 (Bureau of Labor Statistics 2001–16). Workers with less education have fared particularly poorly: real median income for high school graduates declined by 15 percent for men and 5 percent for women between 2000 and 2016. Among workers with some college experience but no degree, real median incomes declined by 13 percent for men and 12 percent for women over this period. These patterns are part of a longer-term trend: median incomes for workers with less than a four-year college degree have stagnated since the 1980s (Autor 2014).

The cause of the deteriorating labor market outcomes for low- and middle-skilled workers is a topic of much academic debate. Likely contributors include weakened worker bargaining power, decreases in the real value of the minimum wage, globalization, weak aggregate productivity growth, and changes in labor demand caused by technological change (Autor 2014; Council of Economic Advisers 2016; Krueger 2017). Regardless of what caused this deterioration, however, it is increasingly difficult for workers in the bottom half of the earnings distribution to support their families. There is thus growing interest in supporting these families either by intervening in market outcomes directly (e.g., by raising the minimum wage or offering paid family leave policies) or by supplementing market earnings via the EITC, SNAP (Supplemental Nutrition Assistance Program, or food stamps), child-care and education subsidies, and other interventions.

Background

he EITC was established in 1975 to increase the incentive for low-skill parents to work by offsetting the burden of payroll taxes and thus increasing their potential take-home pay. The credit was made permanent in 1978, and subsequently expanded in 1986, 1990, 1993, 2001, and 2009. Figure 1 shows the maximum credit following each reform for households with no children, one child, two children, and three or more children. As shown in the figure, the 1986 and 1990 reforms slightly increased the maximum credit. At that time, the EITC was limited to families with children and did not vary based on the number of children in the family. The 1993 reform introduced a small credit for workers without children and increased the credit for families with children, dramatically so for those with multiple children. Since those reforms were implemented, the maximum EITCs for families with zero, one, and two children have each remained unchanged in real terms, though families with three or more children saw an increase in 2009. In addition to these increases in maximum credits, the

schedule relating family earnings to credit eligibility was made more generous for married couples in 2001 and 2009.

The cumulative effect of these changes has been to dramatically increase the reach of the credit. At the credit's creation in 1975, about 6.2 million families received an average credit of about \$885 in 2014 dollars (Urban-Brookings Tax Policy Center 2015). By 2014, the EITC was a central part of the tax and transfer system, and 19 percent of all filers—about 28.5 million families—received an average of nearly \$2,400 (Internal Revenue Service [IRS] 2016). For households with children, receipt is even higher: 44 percent of these families receive some EITC payment (Hoynes and Rothstein 2017).

EITC expansions, along with other changes in the social safety net such as welfare reform, have modified the tax and transfer system to emphasize work. Refundable credits offset implicit marginal tax rates from the phaseout of other transfer programs, resulting in relatively low marginal tax rates for

ARRA 2009 7000 Three or more **OBRA 1993** children 6000 Maximum EITC (2017 dollars) Two children 5000 **OBRA 1990** 4000 TRA 1986 One child 3000 2000 1000 No children 0 1975 1980 1985 1990 1995 2015 2000 2005 2010 Year

FIGURE 1. Maximum EITC by Family Structure, 1975–2017

Source: Urban-Brookings Tax Policy Center 2017.

Note: Legislation expanding the EITC as shown in the figure includes: the Tax Reform Act of 1986 (TRA 1986), the Omnibus Budget Reconciliation Acts of 1990 and 1993 (OBRA 1990 and OBRA 1993), and the American Recovery and Reinvestment Act of 2009 (ARRA 2009). Amounts adjusted for inflation with the CPI-U to 2017 dollars. most low-income workers (Shapiro et al. 2016). Prior to the 1993 EITC expansion, a single mother earning the equivalent of the 2015 minimum wage, with two children, would keep less than half of those earnings if she moved from no work to full-time work (after accounting for the reduction in welfare and food stamps); in 2015, due to refundable tax credits, she would face a *negative* average tax rate—an income subsidy of 34 percent (Hoynes and Stabile 2017). These refundable tax credits greatly increased the value of work for low-income individuals, particularly single mothers.

THE EITC EFFECTIVELY REDUCES POVERTY AND INCREASES EMPLOYMENT

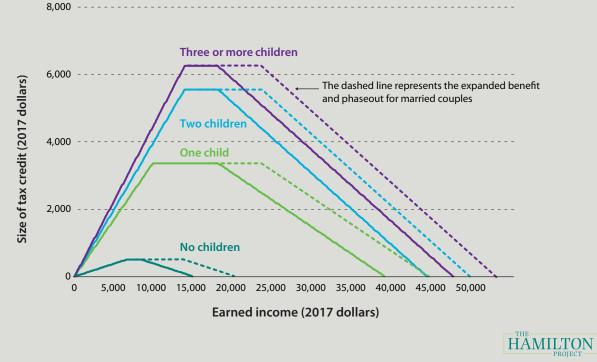
Because the EITC reaches a maximum at relatively low income levels—the largest EITC credits generally go to families whose pre-EITC incomes are between 75 and 150 percent of the poverty line (Hoynes and Patel 2016)—the program is welltargeted to reducing the intensity and incidence of poverty and near-poverty. These antipoverty effects are best illustrated using the Census Bureau's Supplemental Poverty Measure (SPM), a

BROOKINGS

вох 1. The EITC Schedule

The EITC schedule has three regions, shown in box figure 1. The credit phases in from the first dollar of earned income to the first kink point, whose value ranges from \$6,670 in tax year 2017 for families without children to \$14,040 for families with multiple children. The phase-in rate depends on the number of children: families without children receive 7.65 cents of EITC credit per dollar earned, families with one child receive 34 cents, families with two children receive 40 cents, and families with three or more children receive 45 cents. From the first until the second kink point—\$8,340 in earned income for families without children and \$18,340 for families with children, plus an additional \$5,595 for married couples—families receive a flat maximum credit. The amount of the maximum credit also varies with the number of eligible children, ranging from \$510 for families with no children to \$6,318 for families with at least three children. For each dollar earned above the second kink point, the EITC is reduced by 7.65 cents for taxpayers without children, by 15.98 cents for families with one child, and by 21.06 cents for families with multiple children, until it is fully exhausted. Since the credit is refundable, families receive the full credit to which they are entitled, regardless of their tax liability. In 2013, 87 percent of total EITC benefits were received as tax refunds (IRS 2015).





Source: Urban-Brookings Tax Policy Center 2017.

comprehensive measure of poverty that accounts for taxes and transfer payments. By this measure, the EITC lifted 6.5 million people, including 3.3 million children, out of poverty in 2015 (Center on Budget and Policy Priorities 2016). The EITC, along with the refundable component of the Child Tax Credit (a similar program that reaches higher into the income distribution), lifts more children out of poverty than any other federal program. For the entire population, only Social Security has a larger antipoverty effect (Renwick and Fox 2016).

The EITC is unlike most other antipoverty programs in that it is available only to families that work. Therefore, the credit increases family resources both by providing a tax credit and by encouraging individuals to enter the labor market. Indeed, a long literature provides robust evidence that the EITC succeeds in increasing employment, particularly among loweducated women and those workers with multiple children (Eissa and Hoynes 2011; Eissa and Liebman 1996; Hotz and Scholz 2003; Meyer and Rosenbaum 2001; and Nichols and Rothstein 2016, for reviews of the literature). Hoynes and Patel (2016) estimate that the EITC's employment benefits magnify the above estimates of the program's antipoverty effects, which do not account for employment changes, by up to 50 percent.

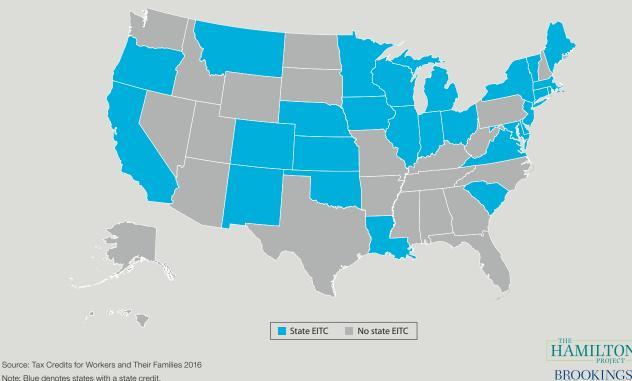
BOX 2. State EITCs

States have increasingly implemented their own earned income credits (box figure 2). Rhode Island was the first state to implement a state EITC in 1986; by 2017, 27 states plus the District of Columbia had credits. State credits are typically defined as a fraction of a family's federal credit and vary in generosity from 3.5 percent in Louisiana to 45 percent for Wisconsin families with at least three children. While most state credits are refundable, similar to the federal credit, four states allow the state credit to count only against state tax liability.

To see how state credits augment the federal structure, consider the following example. Nebraska has a state EITC of 10 percent whereas Missouri does not have a state credit. A single mother earning \$20,000 with two children in Missouri would receive a \$5,572 EITC-the same as the federal credit-whereas her Nebraskan counterpart would receive \$6,129 (\$5,572 + [10 percent of \$5,572]).

BOX FIGURE 2.

States with State EITCs. 2017



Alongside this work-promoting effect, economic theory predicts that the EITC could also lead some people—those who would have worked in any case—to cut their hours. However, there is little empirical evidence of this effect, particularly among single mothers (Chetty and Saez 2013; Eissa and Liebman 1996; Saez 2010).³ The only reductions in hours worked are found among married secondary earners, and in these couples the primary earners' employment does not change (Eissa and Hoynes 2004). The decision *whether* to work, rather than *how much*, appears to be more important for EITC recipients.

Beyond their effect on labor supply, research also shows that EITC payments improve health outcomes. For example, Hoynes, Miller, and Simon (2015) find that low-educated mothers who receive an additional \$1,000 EITC during pregnancy are 2 to 3 percent less likely to have a low-birth-weight birth. This improvement does not arise through insurance coverage; rather, it is likely due to greater prenatal care and lower smoking rates during pregnancy. A long literature documents that birth weight is highly predictive of long-term economic and health outcomes into adulthood (Almond and Currie 2011; Currie 2011). In addition to improving the health of children, Evans and Garthwaite (2014) find that greater EITC benefits also improve maternal health, both self-reported and as indicated by physical markers.

The EITC can also improve children's educational outcomes. Among school-aged children, an additional \$1,000 in EITC payments leads to a 0.04 standard deviation increase in standardized test scores (Dahl and Lochner 2017). Since greater educational attainment translates to higher earnings in adulthood, schooling outcomes are a potentially powerful mechanism for the credit to have long-term benefits. Based on the overall association between test scores and adult earnings, a 0.04 standard deviation test score improvement translates into a 0.4 percent increase in earnings at age 28 (Chetty, Friedman, and Rockoff 2011). For older students, an additional \$1,000 EITC payment increases college enrollment by 0.5 percentage points (Manoli and Turner 2014; see also Bastian and Michelmore 2016; and Maxfield 2013).

Building on What Works

The EITC is a proven, pro-work, antipoverty program, and an expansion would be an improvement over the status quo. We propose a 10 percent across-the-board increase in the EITC. This would directly assist the 19 percent of all tax filers, and 44 percent of families with children, who currently receive the EITC (Hoynes and Rothstein 2017; IRS 2016). As shown in figure 2 and table 1, we would implement this increase by maintaining the current positions of each of the EITC kink points, but increasing the phase-in and phaseout rates by 10 percent. As a result, every current EITC recipient would receive a larger credit; those who do not currently receive the credit would not benefit absent changes in earnings.

The proposal leverages the existing targeting of the program. Table 2 shows it would increase the typical recipient family's take-home pay by nearly \$250, with the largest average benefits going to families earning between \$10,000 and \$30,000 a year. For example, a single mother working full time, year-round at the federal minimum wage, with two children, would receive an additional \$560 under our proposal. This added income would make up for 86 percent of the decline in her real earnings since 2000. Since this proposal is a simple across-theboard expansion, policymakers could easily provide a larger offset to stagnating wages by implementing an even larger expansion.

An across-the-board increase for current recipients would preserve the targeted nature of the current credit and enhance its antipoverty effects. The vast majority—97 percent—of the benefits would go to families living below 300 percent of the SPM poverty line. We estimate that this expansion would lift more than 600,000 people, including 300,000 children, above poverty as measured by the SPM. (Again, this does

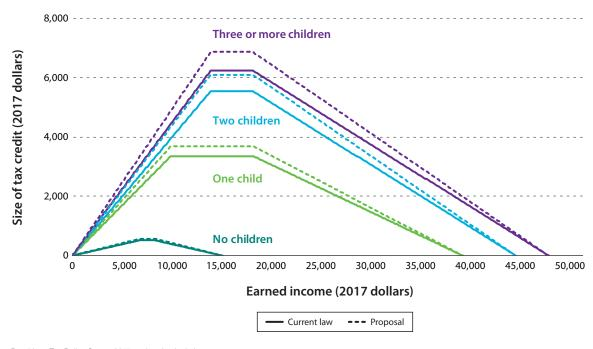


FIGURE 2. Current and Proposed EITC

Source: Urban-Brookings Tax Policy Center 2017; authors' calculations. Note: Figure displays credit amounts for single filers and heads of household. not account for positive employment responses, which would further raise incomes.) For single and married families of all sizes, the benefits are concentrated among those with incomes between 100 and 150 percent of poverty. As with the currentlaw EITC, the shares of benefits going to very-low-income families (below 50 percent of poverty) and higher-income families (above 300 percent of poverty) are relatively small (Hoynes and Patel 2016).

Our proposed expansion maintains the EITC's existing structure, strengthening the incentives created by the EITC

to move from non-work into employment. This feature of the EITC provides additional increases in income and reductions in poverty not captured in our analysis. Moreover, it makes expanding the EITC a particularly appealing policy in light of declining labor force participation rates among prime-aged workers.

No transfer program is without unintended consequences; however, those of the EITC are less of a concern than most. Where many programs induce potential recipients to exit the labor force, the EITC has an opposite, positive effect. Unintended

TABLE 1. EITC Schedule under Current Law and Proposal

EITC: Current Law and Proposed Reform, Tax Year 2017								
					Phaseout range			
	Credit rate (percent)	Minimum income for maximum credit	Maximum credit	Phaseout rate (percent)	Beginning income	Ending income		
			No children					
Current law	7.65	\$6,670	\$510	7.65	\$8,340	\$15,010		
Proposal	8.42	\$6,670	\$561	8.41	\$8,340	\$15,010		
			1 child					
Current law	34	\$10,000	\$3,400	15.98	\$18,340	\$39,617		
Proposal	37.4	\$10,000	\$3,740	17.58	\$18,340	\$39,617		
			2 children					
Current law	40	\$14,040	\$5,616	21.06	\$18,340	\$45,007		
Proposal	44	\$14,040	\$6,177	23.17	\$18,340	\$45,007		
			3 or more child	ren				
Current law	45	\$14,040	\$6,318	21.06	\$18,340	\$48,340		
Proposal	49.5	\$14,040	\$6,949	23.17	\$18,340	\$48,340		

Source: Urban-Brookings Tax Policy Center 2017; authors' calculations.

TABLE 2. Distribution of Benefits, by Adjusted Gross Income

Adjusted gross income	Number of tax units	Tax filers with benefit	Tax filers without benefit	Share of total benefit	Average benefit
(thousands) < \$10	(thousands) 24,087	(percent) 32	(percent) 68	(percent) 13	any benefit \$124
\$10-\$20	23,621	43	57	47	\$328
\$20-\$30	18,881	29	71	27	\$349
\$30-\$40	14,600	26	74	10	\$187
\$40-\$50	11,473	12	88	2	\$95
> \$50	55,946	0	100	0	\$27
All	148,607	19	81	100	\$246

Source: Authors' calculations based on IRS 2016 Table 1.1 and 2.5.

Note: Credit dollars adjusted for inflation with the CPI-U to 2017 dollars. Percent of tax filers with AGI greater than \$50,000 is 0.1 percent and was rounded to zero.

consequences of the EITC come in the form of reduced (pretax) wages, which are bid down by increased competition among workers seeking jobs (Leigh 2010; Rothstein 2008, 2010).⁴ This effect is smaller than the EITC payment itself, so the credit increases recipients' total post-tax wage and income (Nichols and Rothstein 2016). Moreover, the evidence suggests that this effect is relatively small, and thus that the EITC is more efficient than other options for poverty relief.

The benefits of an EITC expansion extend beyond increased employment and immediate poverty reduction. For example, reducing the incidence of low-birth-weight infants reduces future medical costs and improves later-life outcomes (Almond and Currie 2011; Currie 2009). An increase in the EITC is also expected to improve student performance, which in turn increases college enrollment, educational attainment, and ultimately earnings in adulthood.

Experiences with state credits suggest that a 10 percent increase is a realistic expansion. Of the 27 states and the District of Columbia offering a state add-on EITC in 2017, the typical state credit was about 15 percent of the federal credit (box 2), and 20 of these jurisdictions provided a credit at least as large as the current proposal.⁵ Since most state credits are

defined as a fraction of the federal credit, claimants living in states with add-ons would receive even larger total EITC (state plus federal) payments under our proposal. Using the example from box 2, a single mother with two children who earns \$20,000 a year currently receives a federal credit of \$5,572. Under our proposal, she would receive an additional \$557 for a total credit of \$6,129. If this mother lived in Missouri, which has a state credit of 10 percent, her total EITC (state plus federal) payment would be \$6,129 before our increase (\$5,572 in federal credit and \$557 from the state); under our proposal the payment would rise to \$6,741 (a \$557 increase in the federal credit and a \$55 increase in her state EITC payment).

Our proposed expansion would cost the Treasury approximately \$7.0 billion a year, or roughly 10 percent of current expenditures on the EITC. We view this cost as modest relative to the potential benefits. It is most attractive to obtain the needed funds from the highest earners, whose earnings and incomes have increased substantially over the past several decades (Piketty and Saez 2016). There are a number of ways to do this, including raising tax rates or using base-broadening measures such as limits on tax loopholes and deductions that benefit the highest-income families.

Questions and Concerns

1. Will this proposal benefit firms at the expense of workers?

Like any tax or subsidy, the extent to which the EITC is passed through to employers depends on the relative sensitivity of firms' hiring decisions and workers' labor supply to the wage (i.e., the relative elasticities of labor supply and labor demand). While the benefits of the EITC might be shared between workers and firms (Eissa and Nichols 2005; Leigh 2010; Rothstein 2008, 2010), coupling this proposal with a robust minimum wage will help ensure that most of the wage benefits accrue to workers.

2. Will a higher maximum credit and phaseout rate discourage work?

Economic theory predicts that individuals in the plateau and phaseout ranges will reduce their number of hours worked, while still engaging in the labor force. For most groups, however, there is no strong empirical support for this prediction. A long literature examining the labor supply of single mothers finds no reduction in hours worked among those already in the labor force. While some secondary earners in married couples could reduce their hours, findings from previous expansions suggest these reductions would be small (Eissa and Hoynes 2004).

3. How would the proposed expansion be financed?

The benefits of our proposed expansion are large relative to the costs to the Treasury and could be financed through a variety of means, including general revenues. A natural choice would be to finance the expansion through increased revenue from higher-income households. For example, this could be accomplished by limiting loopholes and deductions that disproportionately benefit the highest-income taxpayers.

Conclusion

he EITC is a proven antipoverty, pro-work program. Over the past 40 years, the credit has helped many single parents enter the labor force and has reduced poverty for millions of families and children. This proposal builds on these successes and offers the first real EITC increase in more than 20 years for single households with two or fewer children.

The benefits of this expansion would be broadly shared among lower-income families, with the overwhelming majority of benefits accruing to families below 300 percent of the poverty line. As with previous EITC expansions, this proposal also has an important antipoverty effect. We estimate it would lift more than 600,000 individuals out of poverty and improve health and education outcomes for millions of children. Nevertheless, while this expansion would help raise after-tax incomes for millions of families, it is not a panacea for stagnating wages and decreasing labor force participation. Other policies, many of which are discussed in this series, such as affordable child care and paid family leave, are complementary solutions to encourage labor force attachment and to increase incomes for working Americans.

Authors

Hilary Hoynes

Professor of Public Policy and Economics, Haas Distinguished Chair in Economic Disparities, University of California, Berkeley

Hilary Hoynesis a Professor of Economics and Public Policy and holds the Haas Distinguished Chair in Economic Disparities at the University of California Berkeley. From 2011 to 2016 she was the co-editor of the leading journal in economics: the *American Economic Review*. Hoynes specializes in the study of poverty, inequality, food and nutrition programs, and the impacts of government tax and transfer programs on low income families. Current projects include evaluating the effects of the access to the social safety net in early life on later life health and human capital outcomes, as well as examining the effects of the Great Recession on poverty and the role of the safety net in mitigating income losses.

Hoynes is a member of the American Economic Association's Executive Committee, the Federal Commission on Evidence-Based Policy Making, and the National Academy of Sciences Committee on Building an Agenda to Reduce the Number of Children in Poverty by Half in 10 Years. In 2014 she received the Carolyn Shaw Bell Award from the Committee on the Status of the Economics Profession of the American Economic Association. Previously, she was a member of the Advisory Committee for the National Science Foundation, as well as Directorate for the Social, Behavioral, and Economic Sciences and the National Advisory Committee of the Robert Wood Johnson Foundation Scholars in Health Policy Research Program. Hoynes received her Ph.D. in Economics from Stanford in 1992 and her undergraduate degree in Economics and Mathematics from Colby College in 1983.

Jesse Rothstein

Professor of Public Policy & Economics, Director of the Institute for Research on Labor and Employment & the California Policy Lab, University of California, Berkeley

Jesse Rothstein is a public and labor economist. His research focuses on education and tax policy, and particularly on the way that public institutions ameliorate or reinforce the effects of children's families on their academic and economic outcomes. Within education, he has conducted studies on teacher evaluation; on the value of school infrastructure spending; on affirmative action in college and graduate school admissions; and on the causes and consequences of racial segregation. He has also written about the effects of unemployment insurance on job search and labor force participation; the role of structural factors in impeding recovery from the Great Recession; and the incidence of the Earned Income Tax Credit.

Rothstein's work has been published in the American Economic Review, the Quarterly Journal of Economics, the Journal of Public Economics, the Chicago Law Review, and the American Economic Journal: Economic Policy, among other outlets. He has a Ph.D. in economics from the University of California, Berkeley, and an MPP from the Goldman School, and he is a Research Associate of the National Bureau of Economic Research. In 2009–2010 he served as a Senior Economist for the Council of Economic Advisers and then as Chief Economist at the U.S. Department of Labor.

Krista Ruffini

Ph.D. Student, University of California, Berkeley

Krista Ruffini is a Ph.D. student in Public Policy at the University of California, Berkeley. Her research interests include labor and public economics, with a focus on programs targeted to low-income populations.

Prior to beginning her doctoral studies, Ruffini worked as a Research Economist at the Council of Economic Advisers, where her work focused on health, education, and employment issues. She has also worked on budget and fiscal policies with the Center on Budget and Policy Priorities and the UK House of Commons.

Ruffini graduated summa cum laude with a BA in Economics, International Relations, and Political Science from Boston University and holds a MPA in Public and Economic Policy from the London School of Economics.

Acknowledgments

We would like to thank Heather Boushey, Ben Harris, Sara Lalumia, Tazra Mitchell, Ryan Nunn, Diane Schanzenbach, and participants at the authors' conference for helpful input.

Endnotes

- For example, the 2017 Economic Report of the President states, "Labor force participation, particularly for many workers in their prime working years, has been declining for decades, a key challenge for the U.S. labor market in the years ahead. And while real wage growth has picked up in recent years, more work remains to reverse decades of limited income growth for many middle-class families" (Council of Economic Advisers 2017, 25). The House budget proposal for fiscal year 2017 measured success by "how many more Americans are getting a job, higher wages, and, when government must be involved, better outcomes" (U.S. House of Representatives 2017, 7).
- 2. Ours is not the first recent proposal to expand the EITC. Other proposals have advocated a relatively larger credit for either families with one child (Hoynes 2015) or childless workers (Office of Management and Budget 2014; Scholz 2007; U.S. House of Representatives 2014). Our proposal is rooted in the recognition that the current structure responds to real differences in needs between families with different numbers of children, and does not modify the relative generosity of the credit for different recipients.
- 3. Saez (2010) finds some evidence of bunching at the lowest earnings that qualify a family for the maximum credit, a result that is consistent with intensive margin responses. However, his analysis shows that this bunching occurs only among filers with self-employment income, for whom it might simply reflect reporting behavior rather than actual labor supply effects.
- 4. Whether this finding is cause for concern depends on policymakers' priorities between increasing employment and incomes. On one hand, if employers receive part of the wage subsidy, the EITC increases labor demand and boosts overall employment. Policymakers concerned with depressed wages, particularly for those ineligible for the credit, should combine an EITC expansion with a minimum wage increase in order to set a floor on pretax wages (Lee and Saez 2012).
- 5. Wisconsin and California are included in this list. Wisconsin provides at least a 10 percent add-on for families with multiple children. Families with one child receive a 4 percent additional credit. California's credit is available to families with income below approximately the beginning of the federal EITC schedule plateau.

References

- Almond, Douglas, and Janet Currie. 2011. "Killing Me Softly: The Fetal Origins Hypothesis." *Journal of Economic Perspectives* 25 (3): 153–72.
- Autor, David. 2014. "Skills, Education, and the Rise of Earnings Inequality among the 'Other 99 Percent." *Science* 344 (6186): 843–51.
- Bastian, Jacob, and Katherine Michelmore. 2016. "The Long-Term Impact of the Earned Income Tax Credit on Children's Education and Employment Outcomes." Working Paper 2674603, Social Science Research Network, Rochester, NY.
- Bureau of Labor Statistics (BLS). 2000–16. "Current Population Survey." Bureau of Labor Statistics, U.S. Department of Labor, Washington, DC.
- ———. 2001–16. "Current Population Survey Annual Social and Economic Supplement." Bureau of Labor Statistics, U.S. Department of Labor, Washington, DC.
- Center on Budget and Policy Priorities. 2016, October 21. "Policy Basics: The Earned Income Tax Credit." Center on Budget and Policy Priorities, Washington, DC.
- Chetty, Raj, John N. Friedman, and Jonah Rockoff. 2011, November. "New Evidence on the Long-Term Impacts of Tax Credits." Internal Revenue Service, U.S. Department of the Treasury, Washington, DC.
- Chetty, Raj, and Emmanuel Saez. 2013. "Teaching the Tax Code: Earnings Responses to an Experiment with EITC Recipients." *American Economic Journal: Applied Economics* 5 (1): 1–31.
- Clinton, William J. 1996, August. "Statement on Signing the Personal Responsibility and Work Opportunity Reconciliation Act of 1996." 32 WCPD 1487, Weekly Compilation of Presidential Documents, Government Publishing Office, Washington, DC.
- Council of Economic Advisers. 2016. *Economic Report of the President*. Washington, DC: Government Publishing Office.
- ———. 2017. *Economic Report of the President*. Washington, DC: Government Publishing Office.
- Currie, Janet. 2009. "Healthy, Wealthy, and Wise: Socioeconomic Status, Poor Health in Childhood, and Human Capital Development." *Journal of Economic Literature* 47 (1): 87–122.
- Currie, Janet. 2011. "Inequality at Birth: Some Causes and Consequences." *American Economic Review* 101 (3): 1–22.
- Dahl, Gordon B., and Lance Lochner. 2017. "The Impact of Family Income on Child Achievement: Evidence from the Earned Income Tax Credit: Reply." *American Economic Review* 107 (2): 629–31.

- Eissa, Nada, and Hilary W. Hoynes. 2004. "Taxes and the Labor Market Participation of Married Couples: The Earned Income Tax Credit." *Journal of Public Economics* 88 (9): 1931–58.
- ———. 2011. "Redistribution and Tax Expenditures: The Earned Income Tax Credit." *National Tax Journal* 64 (2, part 2): 689–730.
- Eissa, Nada, and Jeffrey B. Liebman. 1996. "Labor Supply Response to the Earned Income Tax Credit." *Quarterly Journal of Economics* 11 (2): 605–37.
- Eissa, Nada, and Austin Nichols. 2005. "Tax-Transfer Policy and Labor-Market Outcomes." *American Economic Review* 95 (2): 88–93.
- Evans, William N., and Craig L. Garthwaite. 2014. "Giving Mom a Break: The Impact of Higher EITC Payments on Maternal Health." *American Economic Journal: Economic Policy* 6 (2): 258–90.
- Hotz, V. Joseph, and John Karl Scholz. 2003. "The Earned Income Tax Credit." In *Means-Tested Transfer Programs in the United States*, edited by Robert A. Moffitt, 141–97. Chicago, IL: University of Chicago Press.
- Hoynes, Hilary. 2015, June. "Building on the Success of the Earned Income Tax Credit." Policy Proposal. The Hamilton Project, Brookings Institution, Washington, DC.
- Hoynes, Hilary W., Douglas L. Miller, and David Simon. 2015. "Income, the Earned Income Tax Credit and Infant Health." *American Economic Journal: Economic Policy* 7 (1): 172–211.
- Hoynes, Hilary, and Ankur Patel. 2016. "Effective Policy for Reducing Inequality? The Earned Income Tax Credit and the Distribution of Income." *Journal of Human Resources*, 1115-7494R1.
- Hoynes, Hilary, and Jesse Rothstein. 2017. "Tax Policy Toward Low-Income Families." In *Economics of Tax Policy*, edited by Alan Auerbach and Kent Smetters, 183–225. New York, NY: Oxford University Press.
- Hoynes, Hilary, and Mark Stabile. 2017, May. "How Do the US and Canadian Social Safety Nets Compare for Women and Children?" Working Paper 23380, National Bureau of Economic Research, Cambridge, MA.
- Internal Revenue Service (IRS). 2015. "Individual Income Tax Returns, Preliminary Data, 2013." *Statistics of Income Bulletin*, Spring. Internal Revenue Service, Washington, DC.
- ———. 2016. "SOI Tax Stats Individual Income Tax Returns Publication 1304 (Complete Report)." Internal Revenue Service, Washington, DC.

Krueger, Alan. 2017, April 28. "The Rigged Labor Market." *Milken Institute Review* (Second Quarter 2017): 34–45.

Lee, David, and Emmanuel Saez. 2012. "Optimal Minimum Wage Policy in Competitive Labor Markets." *Journal of Public Economics* 96 (9–10): 739–49.

Leigh, Andrew. 2010. "Who Benefits from the Earned Income Tax Credit? Incidence among Recipients, Coworkers and Firms." *B.E. Journal of Economic Analysis & Policy* 10 (1).

Manoli, Day, and Nick Turner. 2014, January. "Cash-on-hand and College Enrollment. Evidence from Population Tax Data and Policy Nonlinearities." Working Paper 19836, National Bureau of Economic Research, Cambridge, MA.

Maxfield, Michelle. 2013, November. "The Effects of the Earned Income Tax Credit on Child Achievement and Long-Term Educational Achievement." Job Market Paper, Michigan State University, East Lansing, MI.

Meyer, Bruce D., and Dan T. Rosenbaum. 2001. "Welfare, the Earned Income Tax Credit, and the Labor Supply of Single Mothers." *Quarterly Journal of Economics* 116 (3): 1063–114.

Nichols, Austin, and Jesse Rothstein. 2016. "The Earned Income Tax Credit." In *Economics of Means-Tested Transfer Programs in the United States, volume 1*, edited by Robert A. Moffitt, 137–218. Chicago, IL: University of Chicago Press.

Office of Management and Budget. 2014. *Fiscal Year 2015 Budget* of the US Government. Washington, DC: Government Publishing Office.

Piketty, Thomas, and Emmanuel Saez. 2016. "Income Inequality in the United States, 1913–1998." *Quarterly Journal of Economics* 118 (1): 1–39. (Published in 2003. Longer updated version published in A.B. Atkinson and T. Piketty, eds., *Top Incomes over the Twentieth Century* (Oxford, UK: Oxford University Press, 2007.)) 2016 update.

Renwick, Trudi, and Liana Fox. 2016. "The Research Supplemental Poverty Measure: 2015." Current Population Reports P60-258. U.S. Census Bureau, Washington, DC. Rothstein, Jesse. 2008. "The Unintended Consequences of Encouraging Work: Tax Incidence and the EITC." CEPS Working Paper 1049, Princeton University, Princeton, NJ.

———. 2010. "Is the EITC as Good as an NIT? Conditional Cash Transfers and Tax Incidence." *American Economic Journal: Economic Policy* 2 (1): 177–208.

Saez, Emmanuel. 2010. "Do Taxpayers Bunch at Kink Points?" American Economic Journal: Economic Policy 2 (3): 180–212.

Scholz, John Karl. 2007, December. "Employment-Based Tax Credits for Low-Skilled Workers." Discussion Paper 2007-14. The Hamilton Project, Brookings Institution, Washington, DC.

Shapiro, Isaac, Robert Greenstein, Danilo Trisi, and Bryann DaSilva. 2016, March. "It Pays to Work: Work Incentives and the Safety Net." Center on Budget and Policy Priorities, Washington, DC.

Tax Credits for Workers and Their Families. 2016. "State Tax Credits." Tax Credits for Workers and Their Families, The Hatcher Group, Bethesda, MD. Accessed June 12, 2017.

Urban-Brookings Tax Policy Center. 2015, January 20. "Earned Income Tax Credit: Number of Recipients and Amount of the Credit, 1975–2012." Urban-Brookings Tax Policy Center, Washington, DC.

———. 2017, February 10. "EITC Parameters: 1975 to 2017." Urban-Brookings Tax Policy Center, Washington, DC.

U.S. House of Representatives. 2014. *Path to Prosperity: Fiscal Year* 2015 Budget Resolution. Washington, DC: Government Publishing Office.

———. 2017. A Balanced Budget for a Stronger America: Fiscal Year 2017 Budget Resolution. Washington, DC: Government Publishing Office.



ADVISORY COUNCIL

TIMOTHY F. GEITHNER President Warburg Pincus

RICHARD GEPHARDT President & Chief Executive Officer Gephardt Group Government Affairs

ROBERT GREENSTEIN Founder & President Center on Budget and Policy Priorities

MICHAEL GREENSTONE The Milton Friedman Professor in Economics and the College Director of the Becker Friedman Institute Director of the Energy Policy Institute at Chicago University of Chicago

GLENN H. HUTCHINS Chairman North Island

JAMES A. JOHNSON Chairman Johnson Capital Partners

LAWRENCE F. KATZ Elisabeth Allison Professor of Economics Harvard University

MELISSA S. KEARNEY Professor of Economics University of Maryland Nonresident Senior Fellow The Brookings Institution

LILI LYNTON Founding Partner Boulud Restaurant Group

HOWARD S. MARKS Co-Chairman Oaktree Capital Management, L.P.

MARK MCKINNON Former Advisor to George W. Bush Co-Founder, No Labels

ERIC MINDICH Chief Executive Officer & Founder Eton Park Capital Management

SUZANNE NORA JOHNSON Former Vice Chairman Goldman Sachs Group, Inc.

PETER ORSZAG Managing Director & Vice Chairman of Investment Banking Lazard Nonresident Senior Fellow The Brookings Institution

RICHARD PERRY Managing Partner & Chief Executive Officer Perry Capital

PENNY PRITZKER Chairman PSP Capital Partners MEEGHAN PRUNTY Managing Director Blue Meridian Partners Edna McConnell Clark Foundation

ROBERT D. REISCHAUER Distinguished Institute Fellow & President Emeritus Urban Institute

ALICE M. RIVLIN Senior Fellow, Economic Studies Center for Health Policy The Brookings Institution

DAVID M. RUBENSTEIN Co-Founder & Co-Chief Executive Officer The Carlyle Group

ROBERT E. RUBIN Former U.S. Treasury Secretary Co-Chair Emeritus Council on Foreign Relations

LESLIE B. SAMUELS Senior Counsel Cleary Gottlieb Steen & Hamilton LLP

SHERYL SANDBERG Chief Operating Officer Facebook _____

DIANE WHITMORE SCHANZENBACH Margaret Walker Alexander Professor Director The Institute for Policy Research Northwestern University Nonresident Senior Fellow The Brookings Institution

RALPH L. SCHLOSSTEIN President & Chief Executive Officer Evercore

ERIC SCHMIDT Executive Chairman Alphabet Inc.

ERIC SCHWARTZ Chairman and CEO 76 West Holdings

THOMAS F. STEYER Business Leader and Philanthropist

LAWRENCE H. SUMMERS Charles W. Eliot University Professor Harvard University

LAURA D'ANDREA TYSON Professor of Business Administration and Economics Director Institute for Business & Social Impact Berkeley-Haas School of Business

JAY SHAMBAUGH Director

GEORGE A. AKERLOF University Professor Georgetown University

ROGER C. ALTMAN Founder & Senior Chairman Evercore

KAREN ANDERSON Senior Director of Policy, Communications, and External Affairs Becker Friedman Institute for Research in Economics The University of Chicago

ALAN S. BLINDER Gordon S. Rentschler Memorial Professor of Economics & Public Affairs Princeton University Nonresident Senior Fellow The Brookings Institution

ROBERT CUMBY Professor of Economics Georgetown University

STEVEN A. DENNING Chairman General Atlantic

JOHN DEUTCH Emeritus Institute Professor Massachusetts Institute of Technolog

CHRISTOPHER EDLEY, JR. Co-President and Co-Founder The Opportunity Institute

BLAIR W. EFFRON Co-Founder Centerview Partners LL

DOUGLAS W. ELMENDORF Dean & Don K. Price Professor of Public Policy Harvard Kennedy School

JUDY FEDER Professor & Former Dean McCourt School of Public Policy Georgetown University

ROLAND FRYER Henry Lee Professor of Economics Harvard University

JASON FURMAN Professor of Practice Harvard Kennedy School

MARK T. GALLOGLY Cofounder & Managing Principal Centerbridge Partners

TED GAYER Vice President & Director Economic Studies The Brookings Institution

Highlights

Hilary Hoynes, Jesse Rothstein, and Krista Ruffini of the University of California–Berkeley propose to build on the successes of the EITC with a ten percent across-the-board increase in the federal credit. This expansion would provide a meaningful offset to stagnating real wages, encourage more people to enter employment, lift approximately 600,000 individuals out of poverty, and improve health and education outcomes for millions of children.

The Proposal

Expand the EITC. The authors suggest a 10 percent across-the-board increase in the EITC. The expansion would be implemented without changes to eligibility.

Benefits

An across-the-board increase for current recipients would preserve the targeted nature of the current credit and enhance its antipoverty effects. The vast majority—97 percent—of the benefits would go to families living below 300 percent of the Supplemental Poverty Measure threshold. Hoynes, Rothstein, and Ruffini estimate that this expansion would lift more than 600,000 people out of poverty, including 300,000 children.



1775 Massachusetts Ave., NW Washington, DC 20036

(202) 797-6484

BROOKINGS